

International Journal of Environment and Climate Change

Volume 14, Issue 9, Page 505-512, 2024; Article no.IJECC.123184 ISSN: 2581-8627 (Past name: British Journal of Environment & Climate Change, Past ISSN: 2231–4784)

Effect of Mid-Season Drainage, Sulphate Addition and Blue Green Algae on the Yield, Methane Emission and Carbon Flux from Rice Fields

Natarajan, S. K. ^{a++*}, Kavitha Mary, J. ^{b#}, Senthilraja, K. ^{c#}, Usharani, K.S. ^{d†}, Geethalakshmi, V. ^{e‡} and Bhuvaneswari, J. ^{f++}

^a Tapioca and Castor Research Station, Yethapur, 636 119, P.G. Palayam (PO), Salem District, Tamil Nadu, India.

^b Department of Agricultural Microbiology, Tamil Nadu Agricultural University, Coimbatore, 641 003, Tamil Nadu, India.

^c Department of Agro Climate Research Center, Tamil Nadu Agricultural University, Coimbatore, 641 003, Tamil Nadu, India.

^d Plant Breeding and Genetics, Department of Crop Improvement, Kumaraguru Institute of Agriculture, Nachimuthupuram, 638 315, Erode District, Tamil Nadu, India.

e Tamil Nadu Agricultural University, Coimbatore, 641 003, Tamil Nadu, India.

[†] Department of Agronomy, VOC Agricultural College and Research Institute, Killikulam, 628 252, Vallanad, Tamil Nadu, India.

Authors' contributions

This work was carried out in collaboration among all authors. All authors read and approved the final manuscript.

Article Information

DOI: https://doi.org/10.9734/ijecc/2024/v14i94434

Open Peer Review History:

This journal follows the Advanced Open Peer Review policy. Identity of the Reviewers, Editor(s) and additional Reviewers, peer review comments, different versions of the manuscript, comments of the editors, etc are available here: https://www.sdiarticle5.com/review-history/123184

Cite as: S. K., Natarajan, Kavitha Mary, J., Senthilraja, K., Usharani, K.S., Geethalakshmi, V., and Bhuvaneswari, J. 2024. "Effect of Mid-Season Drainage, Sulphate Addition and Blue Green Algae on the Yield, Methane Emission and Carbon Flux from Rice Fields". International Journal of Environment and Climate Change 14 (9):505-12. https://doi.org/10.9734/ijecc/2024/v14i94434.

⁺⁺ Associate Professor (Agronomy);

[#] Research Associate;

[†] Assistant Professor;

[‡] Vice Chancellor;

^{*}Corresponding author: E-mail: natarajan.s.k@tnau.ac.in;

Natarajan et al.; Int. J. Environ. Clim. Change, vol. 14, no. 9, pp. 505-512, 2024; Article no.IJECC.123184

Original Research Article

Received: 29/06/2024 Accepted: 03/09/2024 Published: 05/09/2024

ABSTRACT

The current study was undertaken with the objective of estimating methane emission and carbon flux with modified management practices (mid season drainage, zero tillage and sulphate application) using DNDC model and calibration and validation of the model at field scale. Methane (CH4) and carbon dioxide (CO2), two greenhouse gases (GHG) linked to agricultural activities are key contributors to climate change caused by human activity. Crop management techniques such stubble manuring, puddling, sowing or transplanting, water management, and harvesting have a significant impact on the carbon exchange between rice fields and the atmosphere. Mid-season irrigation water pond draining stops the ongoing submergence. The research studies reported that mid-season drainage reduced CH4 emissions. Hence an experiment was conducted at Agricultural Research Station, Tamil Nadu Agricultural University, Bhavanisagar with an objective of identification of management practices which emits low level of methane gas from rice ecosystem using rice variety CO 50 as test crop and modified management practices and sulphate application as treatments. Biometric observations were recorded and methane emission was guantified at 15 days interval from transplanting to harvest. Ten clumps of rice plants were sampled and Photosynthetically Active Radiation (PAR) was recorded at 15 days interval. The DeNitrification-DeComposition (DNDC) model was run for the treatment conditions. The field observations revealed that methane emission was low (41%) in the treatment of mid-season drainage when compared to control. The combination of mid-season drainage as well as Blue Green Algae (BGA) + Methylotroph along with Recommended Dose of NPK (T7) application reduced the methane emission up to 48 per cent compared to control. The results generated from the DNDC model also revealed the similar results. The DNDC model captures the major impacts of water and N on GHG emissions from paddy cultivation. The analysis suggested that the model can be applied for studving the GHG related issues in rice cropping systems.

Keywords: DNDC; methane emission; mid-season drainage; rice.

1. INTRODUCTION

"Rice (Oryza sativa I.) cultivation is one of the most important sources of emissions of greenhouse gases (GHGS), mainly nitrous oxide (n₂o), methane (CH₄), and carbon dioxide (co₂) and is the major driving force for climate change" [1-3]. "Rice cultivation, accounting for 22% of global anthropogenic agricultural emissions of CH4" [4]. "Understanding the dynamics of CH4 and CO₂ fluxes in paddy fields is crucial for improving the accuracy of estimating CH₄ and CO₂ emissions from global paddy fields" [5]. "In fact, anaerobic condition in the soil is the prerequisite for biological methane production" [6]. "Flooding continuously in conventional rice cultivation system stimulates the biological process of methane production by inducing the anaerobic condition in the soil" [7]. "According to an estimate by IPCC, these fields contribute 11% (60 Tg yr⁻¹) of global CH₄ emissions. However, the range in this estimate is wide (20-100 Tg yr 1), largely due to uncertainties in estimates of

CH₄ emission under a diversity of environmental and agronomic conditions" [8].

"Changes in farming management practices, such as tillage, fertilization, irrigation, manure amendment etc., are currently being evaluated for their potential in mitigating greenhouse gases emitted from the agricultural sector. It has been widely reported that replacing conventional tillage with no-till results in soil organic carbon (SOC) storage" [9]. "In general no till or reduced tillage in comparison to conventional tillage results in CO_2 emission and greater lower CO_2 sequestration in soil" [10].

"Water management is a most important factor for CH_4 emission from rice fields" [11]. "Anoxic condition and flooding favored methane release. Therefore appropriate drainage and drying significantly reduced CH_4 emission" [12]. "Many studies proved that the mid-season drainage, entailing purposeful drainage and subsequent field drying for around ten days at the later tillering stage could increase the productive tillering volume and rice yields and the soil drying after the milk ripening stage will prevent the delayed ripening" [13-16].

"Nitrogen fertilizer applied in the form of ammonium sulphate reduces the CH_4 emission. Due to the application sulphur, sulphur oxidizing bacteria are grown in turn reduce the population of methanotrophs Ammonium sulphate and urea were applied at rates of 0 (control), 100 and 300 kg N ha⁻¹ and the results showed that CH_4 emission, on the average, decreased by 42 and 60% in the ammonium sulphate treatments and 7% and 14% in the urea treatments at rates of 100 and 300 kg N ha⁻¹, respectively, compared to the control" [17].

"De Nitrification-De Composition (DNDC) is a comprehensive biogeochemistry model that simulates crop growth and soil Carbon (C) and Nitrogen (N) dynamics based on input data on soil properties, climate, and farming practices" [18]. "The DNDC model was originally developed for predicting C-sequestration and trace gas emissions for non-flooded agricultural lands" [19]. Hence, the current study was undertaken with the objective of estimating methane emission and carbon flux with modified management practices (mid season drainage, zero tillage and sulphate application) using DNDC model and calibration and validation of the model at field scale.

2. MATERIALS AND METHODS

The field experiment was conducted during 2017 and 2018 with modified management practices was conducted using the rice variety CO 50 at station, Bhavanisagr, Agricultural Research Erode district of Tamil Nadu. Comprehensive biogeochemistry model, DNDC, developed by [20] was used to seek the best management practices for mitigating methane and CO_2 paddy emission from cultivation. In this study the DNDC model (version 9.3: http://www.dndc.sr.unh.edu/) was applied. The observed weather parameters for the year 2017 and 2018 were used for this study. Cropping sequence was taken for both two consecutive years. Input parameters such as climate (maximum temperature, minimum temperature, precipitation and wind speed), atmospheric N deposition, soil bulk density, texture (clay fraction), total organic C content, pH and crop management practices (tillage, irrigation, fertilization, manure amendment and grazing)

were given. Two water management practices, continuous flooding and continuous flooding with mid-term drainage on 45th to 55th Days after Transplanting (DAT) and 65th to 75th DAT were examined for its efficacy to mitigating greenhouse gases as well as water use efficiency.

2.1 Model Calibration

A field experiment conducted in Agricultural Research Station (ARS), Bhavanisagar during 2018 was used for the calibration of the model. The experiments were carried out at the M3 block, ARS, Bhavanisagar, Tamil Nadu. The Geo-coordinates of the site is 11º29 N, 77º8 E and 256 m MSL with annual rainfall of 703.7 mm [cold weather period (Jan-Feb) -18.7, summer (March-May) -148.4, South West monsoon season (June-Sept) -213.1 and North East monsoon season (Oct-Dec) -323.5. The maximum temperature ranged from 33-35° C. Minimum temperature was ranging from 19-22^o C. Soil type represents Sathyamangalam and Kodiveri series. Soil is reddish brown to yellowish brown loam and clay loam having near neutral reaction (available N, P, K-238, 23, 194 Kg ha⁻¹ respectively, organic carbon - 0.48 %, pH - 7.57 and EC - 0.37 dSm⁻¹).

Biometric observations were recorded at regular interval. The treatments are as follows T_1 control + RD of NPK, T2 - zero tillage and midseason drainage + RD of NPK, T₃ midseason drainage + RD of NPK, T₄ - sulphate application + RD of PK, T₅ - BGA + Methylotroph + RD of NPK, $T_6 - T_3 + T_4 + RD$ of PK and $T_7 - T_3$ + T₅ + RD of NPK. 25 kg of ZnSo₄ was given for all the treatments and 60 kg of N source in the form of ammonium sulphate remaining in the form of urea was given for T₄ and T₆, Mid-season drainage was provided at 40th to 50th DAT and 60th to 70th DAT for T₃, T₂, T₆ and T₇. Zero till/no till was given to T₂. Emissions of CH₄ and N₂O were measured frequently from the plots following the standard methodologies [21,22]. Total dry matter, grain yield and N uptake were measured at maturity.

2.2 Sensitivity Analyses

Sensitivity of the model to the changes in type of nitrogen fertilizer, tillage practices (till/no till), bioinoculants application (BGA and *Methylotroph*) and irrigation methods (conventional and intermittent irrigation) on rice yield and GHG emissions was analyzed using the baseline data (weather, soil, cultivar, location and other inputs).

3. RESULTS AND DISCUSSION

Predicted grain and biomass yield agreed well with observed values (Table 1 and Fig. 1). The observed emission of CH₄ during the growing season was ranges from 48.00 to 91.69 mg m⁻² day⁻¹ compared to continuous flooding (T₁ – Control), while the simulated emission was ranges from 65.09 to 6.71 kg C ha⁻¹ yr⁻¹ compared to continuous flooding (T₁ –Control). The deviation of the simulated value from the observed value was less than 5% (Table 2 and Fig. 2).

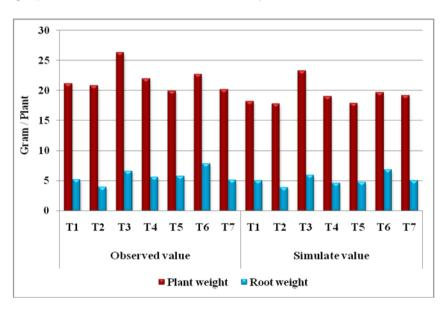
The DNDC model simulated that the continuous flooding irrigation with Recommended Dose of NPK (T₁) produced lower rice yield (observed-5878 kg ha⁻¹ and simulate -5629 kg ha⁻¹) than the intermittent irrigations. Longer the drainage period for 4 days and 3 days flooding treatment seemed to produce more rice yield by the DNDC model. A similar trend in yields and CH₄ emission is found in the pot experiments [23].

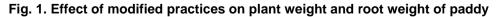
3.1 Sensitivity Analysis for Impacts of Tillage Practices, N Fertilizer (ammonium sulphate) and Water Management on Yield and GHG Emission

Different modified agronomic practices such as till/zero till, flooding and intermittent irrigation, nitrogen fertilizer (urea and ammonium sulphate) were significantly influenced the simulated yield (Table 1 and Fig. 1) and emissions of GHG from

soil (Table 2 and Fig. 2). Field drving at midtillering stage has been shown to reduce CH4 emission by 15-80% as compared to continuous flooding, without a significant effect on grain vield. The present investigation revealed that methane emission was reduced in T₃ (Midseason drainage + RD of NPK) compared to control (41%). The combination of both midseason drainage as well as BGA application reduced methane emission up to 47.7% compared to control. This result was close conformity with [24], reported that mid-season drainage mitigated CH₄ emissions by 60%. CH₄ can be mitigated by intermittent drainage, *i.e.* by stopping irrigation and allowing the standing water to drain from the field. Water management also influenced the simulated yield and emissions of GHG from soil (Table 2 and Fig. 2). Methane emission was reduced in T₃ compared to control (24.1%). The combination of both midseason drainage as well as BGA application reduced methane emission up to 23.2% compared to control.

Substituting 60 kg ha⁻¹ N with ammonium sulphate reduced the methane emission (37.1%) as compared to control. Simulated results also revealed the same trend (24.1 %) compared to control. Similar result was obtained by [25] studied the effect of urea and ammonium sulfate application on CH_4 emission. The model accurately predicted the negative effect of ammonium sulfate on CH_4 emission. This was done by accounting for the electron donors and competitive reduction of electron acceptors.





	Observed value			Simulate value		
Treatments	Plant weight (g plant ⁻¹)	Root weight (g plant ⁻¹)	Grain yield (kg ha ⁻¹)	Plant weight (g plant ⁻¹)	Root weight (g plant ⁻¹)	Grain yield (kg ha ⁻¹)
T ₁	21.2	5.2	5878	18.2	5.02	5629
T ₂	20.8	4.0	6925	17.8	3.90	6531
T₃	26.3	6.6	6988	23.3	5.9	6580
T ₄	22.0	5.6	6869	19.0	4.6	6529
T_5	19.9	5.8	6710	17.9	4.8	6229
T_6	22.7	7.8	6773	19.7	6.8	6231
T ₇	20.2	5.1	6634	19.2	5.0	6230

Table 1. Effect of modified practices on the yield of rice

 T_1 - Control + RD of NPK, T_2 - Zero Tillage and Mid-season drainage + RD of NPK, T_3 – Mid-season drainage + RD of NPK, T_4 - Sulphate application + RD of PK, T_5 - BGA + Methylotroph + RD of NPK, T_6 - T_3 + T_4 + RD of PK and T_7 - T_3 + T_5 + RD of NPK

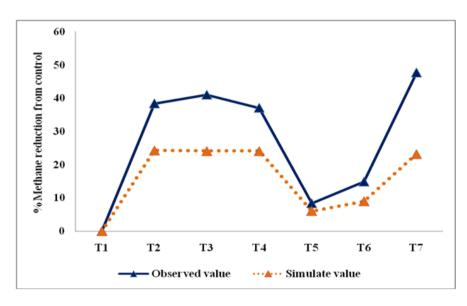


Fig. 2. Per cent Methane reduction over control from experimental plots planted to rice

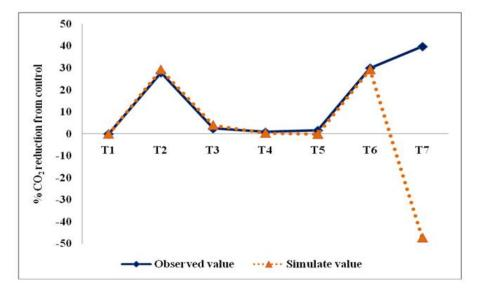


Fig. 3. Per cent CO₂ reduction over control from DNDC model output

	Observed value		Simulate value		
Treatments	Methane flux (mg m ⁻² day ⁻¹)	% Methane reduction from control	Methane emission 'C' (kg C ha ⁻¹ yr ⁻¹)	% Methane reduction from control	
T ₁	91.69	-	6.71	-	
T ₂	58.65	38.4	5.11	24.3	
T ₃	56.10	41.0	5.09	24.1	
T ₄	57.66	37.1	5.77	24.1	
T 5	88.17	8.4	6.31	6.1	
T ₆	83.79	14.9	6.12	9.0	
T ₇	48.00	47.7	5.15	23.2	

Table 2. Methane flux (mg m⁻² day⁻¹) of experimental plots planted to rice

 T_1 - Control + RD of NPK, T_2 - Zero Tillage and Mid-season drainage + RD of NPK, T_3 - Mid-season drainage + RD of NPK, T_4 - Sulphate application + RD of PK, T_5 - BGA + Methylotroph + RD of NPK, T_6 - T_3 + T_4 + RD of PK and T_7 - T_3 + T_5 + RD of NPK

Table 3. CO ₂ emission (kg	C ha ⁻¹ yr ⁻¹) from	DNDC model output
---------------------------------------	--	-------------------

	Obser	ved value	Simulate value		
Treatments	CO ₂ emission (mg m ⁻² hr ⁻¹)	% CO ₂ reduction from control	CO ₂ emission 'C' (kg C ha ⁻¹ yr ⁻¹)	% CO ₂ reduction from control	
T ₁	13.45	-	2244	-	
T ₂	9.71	27.8	1588	29.2	
T ₃	13.21	2.4	2152	4.0	
T_4	13.10	0.8	2243	0.4	
T ₅	13.31	1.6	2245	-0.1	
T ₆	9.32	29.9	1588	29.3	
T ₇	13.02	39.7	2338	-47.2	

 T_1 - Control + RD of NPK, T_2 - Zero Tillage and Mid-season drainage + RD of NPK, T_3 - Mid-season drainage + RD of NPK, T_4 - Sulphate application + RD of PK, T_5 - BGA + Methylotroph + RD of NPK, T_6 - T_3 + T_4 + RD of PK and T_7 - T_3 + T_5 + RD of NPK

The carbon exchange between paddy fields and the atmosphere is also greatly influenced by cultivation practices and field management. Simulated CO₂ emission was reduced in zero tillage with mid-season drainage (29.2%) than compared to the control (Table 3 and Fig. 3). Studies of [26] proved that cumulative CO₂ fluxes after ploughing were considerably greater than from a no-till field. Agricultural fields under no-till conservation tillage cropping methods were found to sequester 300 kg C ha⁻¹ yr⁻¹, whereas conventionally tilled crops exhibited no annual carbon sequestration.

4. CONCLUSION

The application of existing knowledge at the field, farm, and regional levels for improving agronomic management, measuring changes in SOC and GHG emissions with changing land use, and creating alternatives for GHG emission mitigation will be greatly accelerated by models like DNDC. The main effects of N and water on GHG emissions from paddy farming are captured by the DNDC model. According to the analysis, the model can be used to investigate GHGrelated problems in rice cropping systems.

DISCLAIMER (ARTIFICIAL INTELLIGENCE)

Author(s) hereby declare that NO generative AI technologies such as Large Language Models (ChatGPT, COPILOT, etc) and text-to-image generators have been used during writing or editing of manuscripts.

COMPETING INTERESTS

Authors have declared that no competing interests exist.

REFERENCES

1. IPCC. Contribution of working groups I, II and III to the 5th Assessment Report of the Intergovernmental Panel on Climate Change. Climate Change 2014: Synthesis Report. Geneva, Switzerland: IPCC; 2014a.

- Arunrat N, Sereenonchai S, Pumijumnong N. On-Farm evaluation of the potential use of greenhouse gas mitigation techniques for rice cultivation: A case study in Thailand. Climate. 2018;6:36. DOI: 10.3390/cli6020036
- Smith P, Clark H, Dong H, Elsiddig EA, Haberl H, Harper R, et al. Agriculture, forestry and other land use (AFOLU), in Edenhofer, O., Pichs-Madruga, R., Sokona, Y., Farahani, E., Kadner, S., Seyboth, K., et al. (eds.), *Climate change,* 2014: Mitigation of Climate Change. IPCC Working Group III Contribution to AR5, (Cambridge, UK: Cambridge University Press). 2014;811–922. DOI: 10.1017/CBO9781107415416.017
- Smartt AD, Brye KR, Rogers CW, Norman RJ, Gbur EE, Hardke JT, et al. Previous crop and cultivar effects on methane emissions from drill-seeded, delayed-flood rice grown on a clay soil. Appl. Environ. Soil Sci; 2016.

DOI: 10.1155/2016/9542361

- Komiya S, Noborio K, Katano K, Pakoktom T, Siangliw M, Toojinda T. Contribution of ebullition to methane and carbon di-oxide emission from water between plant rows in a tropical rice paddy field. Int. Sch. Res. Notices. 2015;1-8.
- Feng Y, Xu Y, Yu Y, Xie Z, Lin X. Mechanisms of biochar decreasing methane emission from Chinese paddy soils. Soil Biol. Biochem. 2012;46: 80-88.
- Mitra S, Majumdar D, Wassmann R. Methane production and emission in surface and subsurface rice soils and their blends. Agric. Ecosyst. Environ. 2012;158:94-102.
- IPCC., Climate change 1995: Impacts, adaptations and mitigation of climate change: scientific-technical analyses, contribution of working group II to the second assessment report of the IPCC. WMO/UNEP, Geneva. 1995;745-771.
- 9. Lal R. Soil management and restoration for C sequestration to mitigate the accelerated greenhouse effect. Prog. Environ. Sci. 1999;1:307-326.
- Ball BC, Scott A, Parker J. P. Field N₂O and CH₄ fluxes in relation to tillage, compaction and soil quantity in Scotland. Soil Tillage Res. 1999;53:29-39.

- 11. Hargreaves KJ, Fowler D. Quantifying the effect of water table and soil temperature on the emission of methane from peat wetland at the field scale. Atmosph. Environ. 1998;32(19):3275-3282.
- Neue HU, Wassmann R, Lantin RS, Alberto MCR, Aduna JB, Jarellana AM. Factors affecting methane emission from rice fields. Atmosph Environ. 1996;30: 1751-1754.
- 13. Li C, Frolking S, Crocker GJ, Grace PR, Klir J, Korcdhens M, Poulton PR. Simulating trends in soil organic carbon in long-term experiments using the DNDC model, *Geoderma.* 1997;81:45-60.
- Liu X, Zhou T, Liu Y, Zhang X, Li L, Pan G. Effect of mid-season drainage on CH4 and N2O emission and grain yield in rice ecosystem: A meta-analysis. Agricultural Water Management. 2019;213:1028-1035.
- Tabbal DF, Bouman BAM, Bhuiyan SI, Sibayan EB, Sattar MA. On-farm strategies for reducing water input in irrigated rice; case studies in the Philippines. Agricultural Water Management. 2002;56(2):93-112.
- Wu Q, He Y, Qi Z, Jiang, Q. Drainage in paddy systems maintains rice yield and reduces total greenhouse gas emissions on the global scale. Journal of Cleaner Production. 2022;370: 133515.
- Zucong C, Guangxi X, Xiaoyuan Y, Hua X, Haruo T., Kazuyuki, Katsuyuki YM. Methane and nitrous oxide emissions from rice paddy fields as affected by nitrogen fertilizers and water management. Plant and Soil. 1997;196(1): 7-14.
- Li C, Frolking S, Harriss R. Modeling carbon biogeochemistry in agricultural soils. Glob. Biogeochem. Cycles. 1994; 8:237-254.
- Li C, Frolking S, & Frolking TA. A model of nitrous oxide evolution from soil driven by rainfall events: Model structure and sensitivity. J. Geophys. Res. 1992;97:9759-9776.
- Pathak H, Bhatia A, Prasad S, Singh S, Kumar S, Jain MC, Kumar U. Emission of nitrous oxide from soil in rice-wheat systems of Indo-Gangetic plains of India. Environ. Monit. Assess. 2002;77(2):163-178.
- 21. Pathak H, Prasad S, Bhatia A, Singh S, Kumar S, Singh J, Jain MC. Methane

emission from rice-wheat cropping system of India in relation to irrigation, farmyard manure and dicyandiamide application. Agric. Ecosys. Environ. 2003;97:309-316.

- 22. Minamikawa K, Sakai N. The effect of water management based on soil redox potential on methane emission from two kinds of paddy soils in Japan. Agric. Ecosyst. Environ. 2005;107:397-407.
- Itoh M, Sudo S, Mori S, Saito H, Yoshida T, Shiratori Y, Suga S, Yoshikawa N, Suzue Y, Mizukami H, Mochida T, Yagi K. Mitigation of methane emissions from paddy fields by prolonging mid-season drainage. Agric. Ecosyst. Environ. 2011; 3861:1-14.
- Cai Z, Sawamoto T, Li C, Kang G, Boonjawat J, Mosier A, Wassmann R, Tsuruta H. Field validation of the DNDC model for greenhouse gas emissions in East Asian cropping systems. Glob. Biogeochem. Cycles. 2003;17(4):1107-1111.
- Reicosky DC, Dugas WA, Torbert HA. Tillage induced soil CO₂ loss from different cropping systems. Soil Tillage Res. 1997;41:105-118.
- 26. Robertson GP, Paul EA, Harwood RR. Greenhouse gases in intensive agriculture: Contributions of individual gases to the radiative forcing of the atmosphere. Science. 2000;289:1922-1925.

Disclaimer/Publisher's Note: The statements, opinions and data contained in all publications are solely those of the individual author(s) and contributor(s) and not of the publisher and/or the editor(s). This publisher and/or the editor(s) disclaim responsibility for any injury to people or property resulting from any ideas, methods, instructions or products referred to in the content.

© Copyright (2024): Author(s). The licensee is the journal publisher. This is an Open Access article distributed under the terms of the Creative Commons Attribution License (http://creativecommons.org/licenses/by/4.0), which permits unrestricted use, distribution, and reproduction in any medium, provided the original work is properly cited.

Peer-review history: The peer review history for this paper can be accessed here: https://www.sdiarticle5.com/review-history/123184